

# Spring 2024 Guide To Register Returning Teams That Played Fall 2023

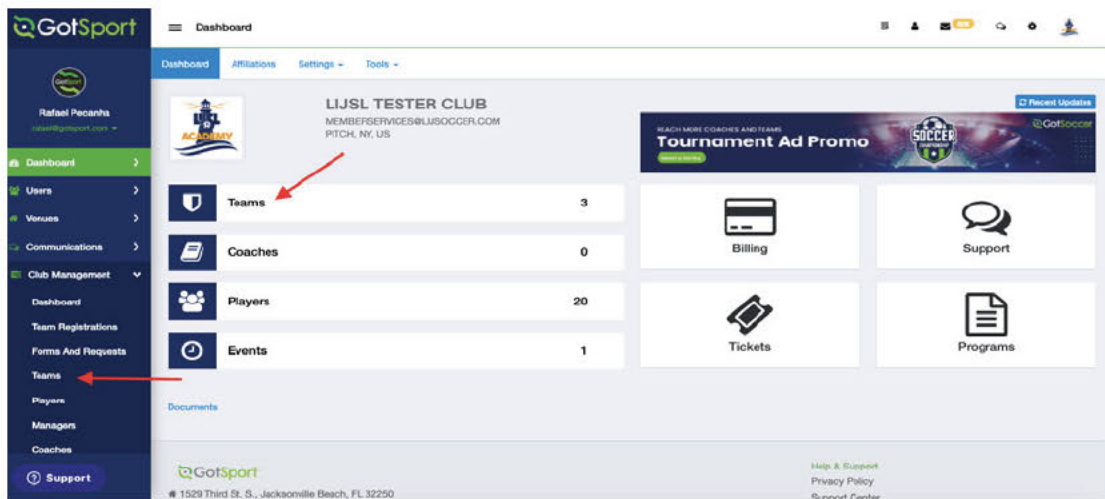


# RETURNING TEAMS 2023

## TASK 1

### Login and go to your teams list

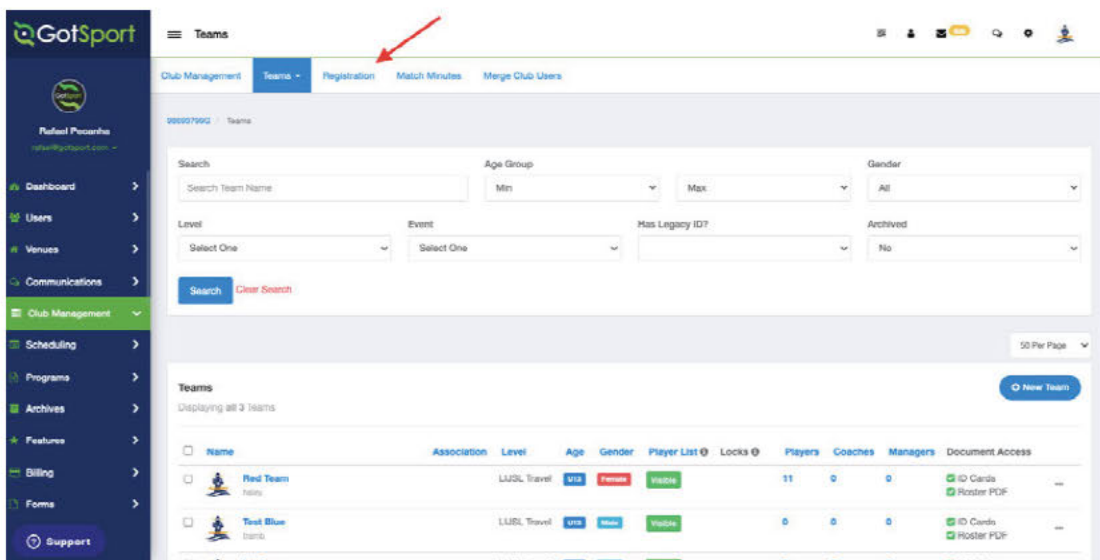
**Step 1:** From your Dashboard, either select the Teams tab or click the Club Management module on the left-hand side and select Teams



## TASK 2

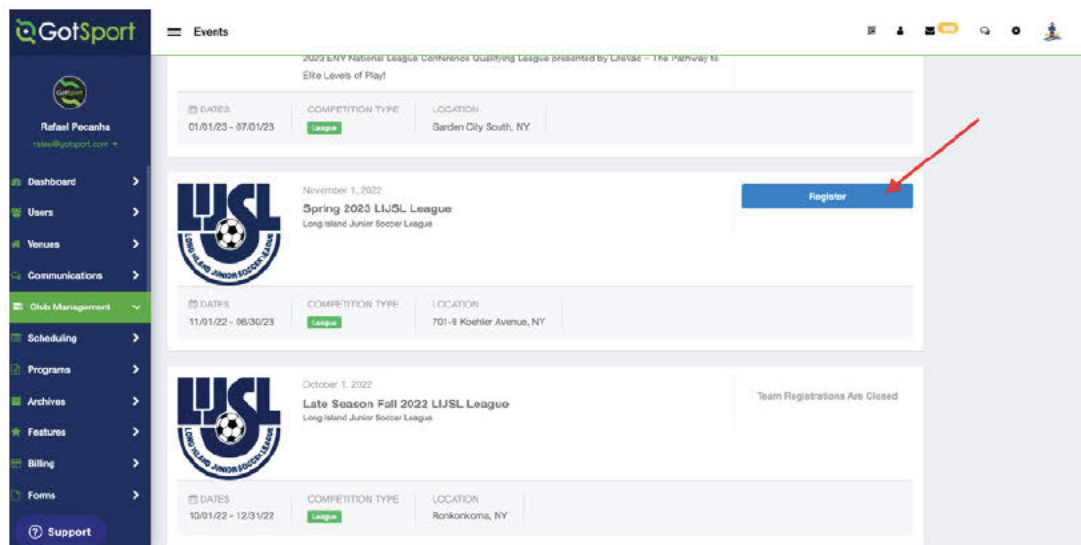
### Register Your Teams To The Spring Event

**Step 1:** Click The Registration Tab and Scroll Down to find the LIJSL Spring Event and Click Register



## TASK 3

# Locate the Spring 2023 League and hit "Register"

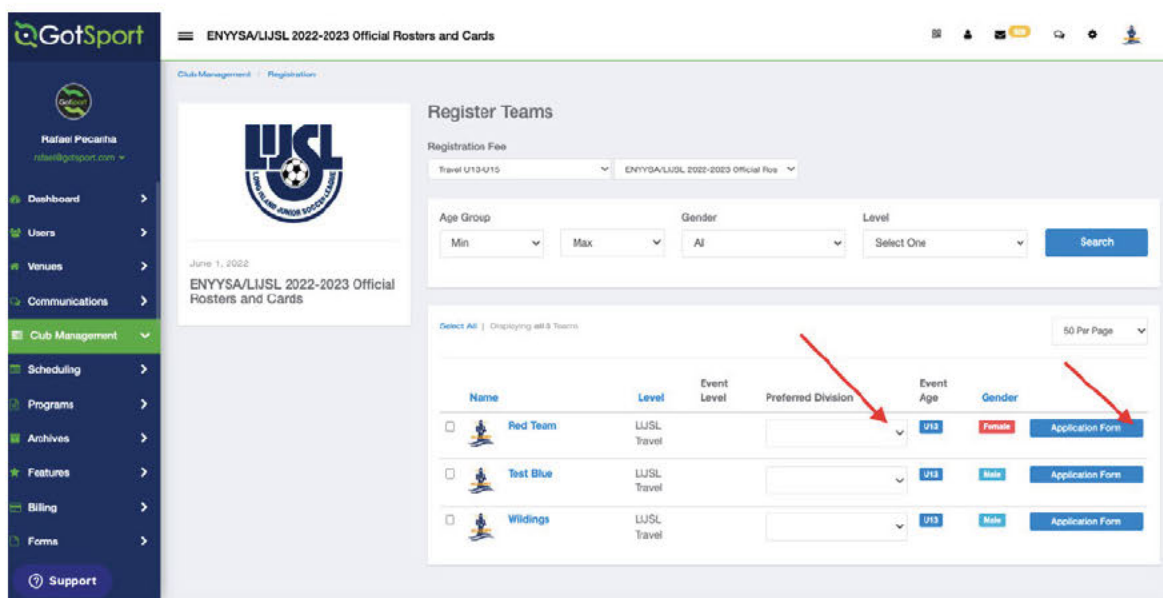


## Task 4

# Register your teams with LIJSL Spring

**Step 1:** Make sure level and age group are selected. The preferred division also needs to be selected. You need to register one team at a time. Once you click the "Application Form" button complete the remaining registration questions then come back and do it for the next team.

\*FAQ – If you see a yellow warning that says "LEVEL NOT ALLOWED" see the last page of this document for help.



# **Spring 2024 guide to register new teams that did not play Fall 2023**

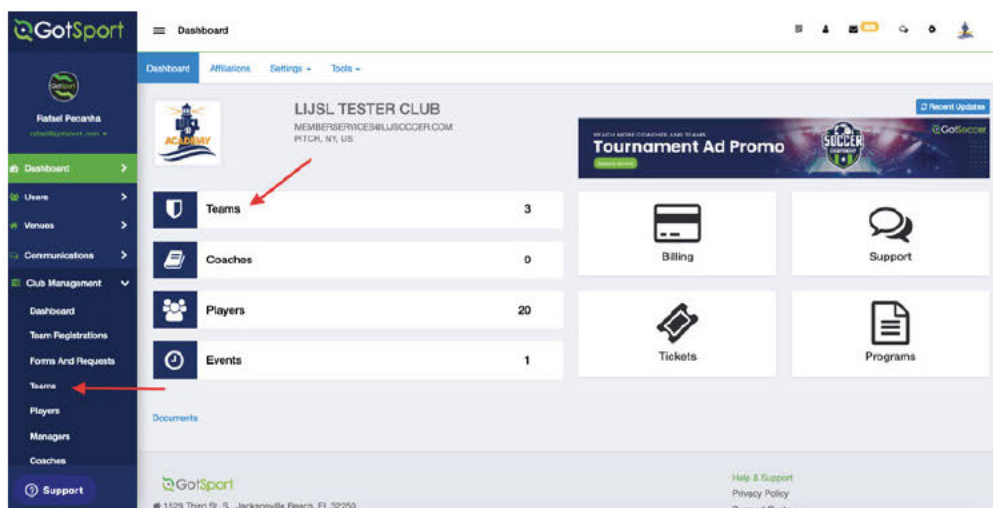


# NEW TEAMS THAT DID NOT PLAY FALL 2023

## TASK 1

### Go to Teams List

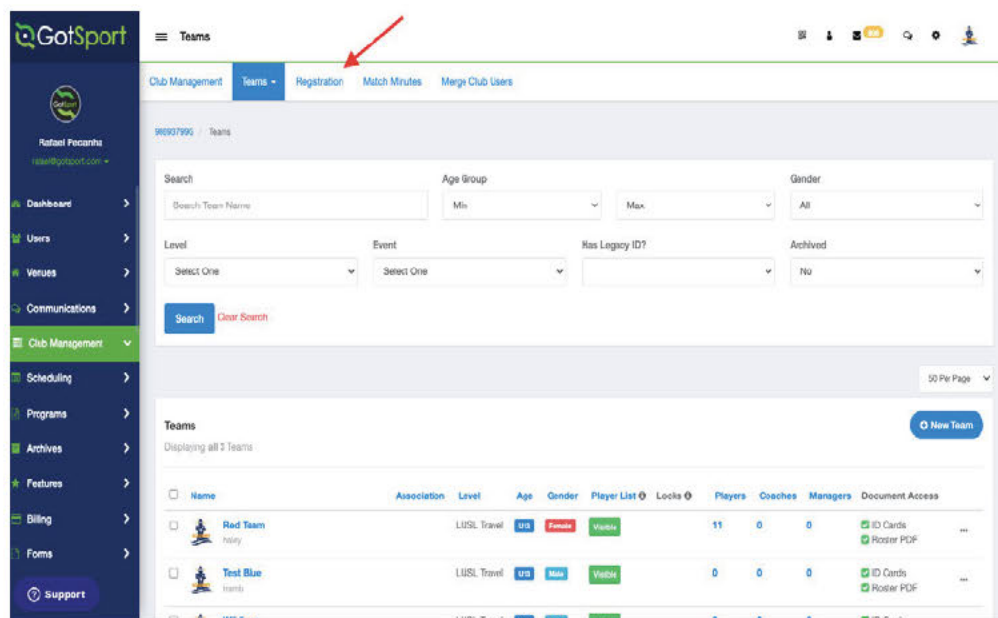
**Step 1:** From your Dashboard, either select the Teams tab or click the Club Management module on the left-hand side and select Teams



## TASK 2

### Click Registration Tab

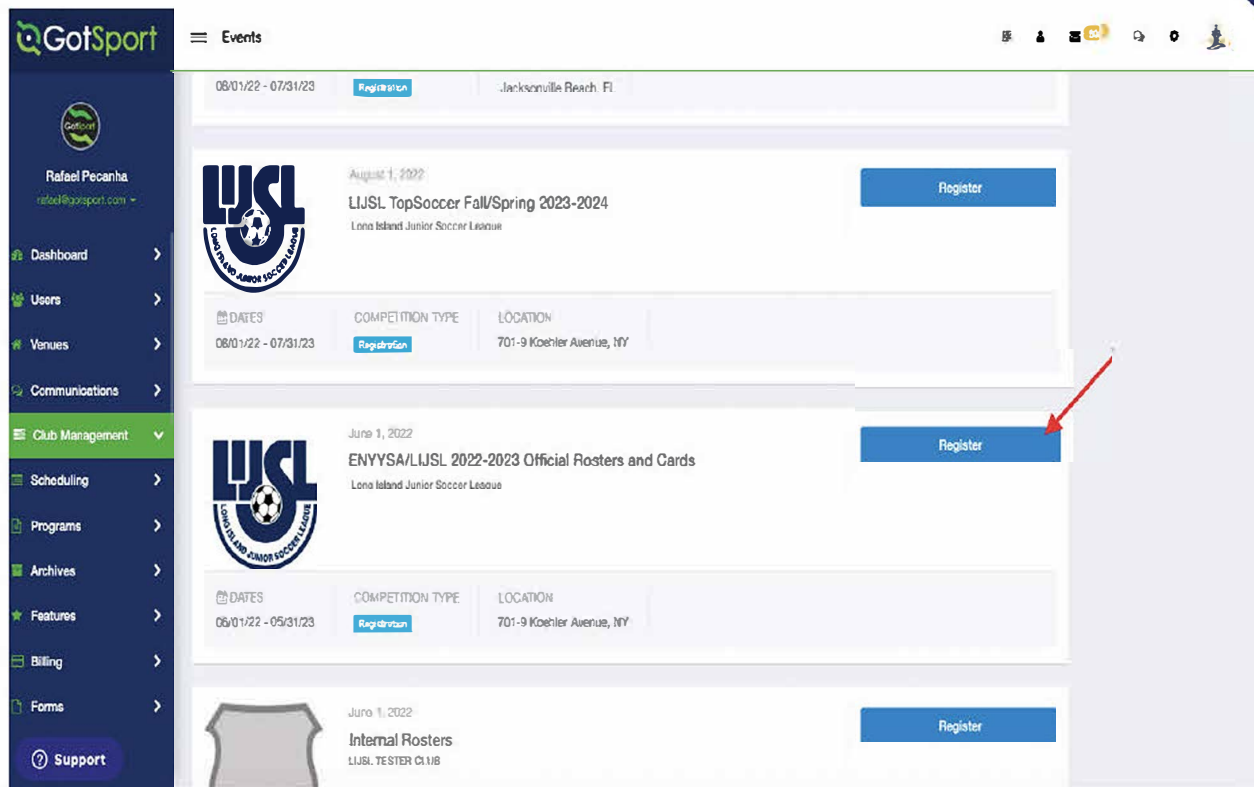
**Step 1:** Once On the Teams Page, Click Registration Tab to scroll Down and Find The Official Event for LIJSL





## TASK 3

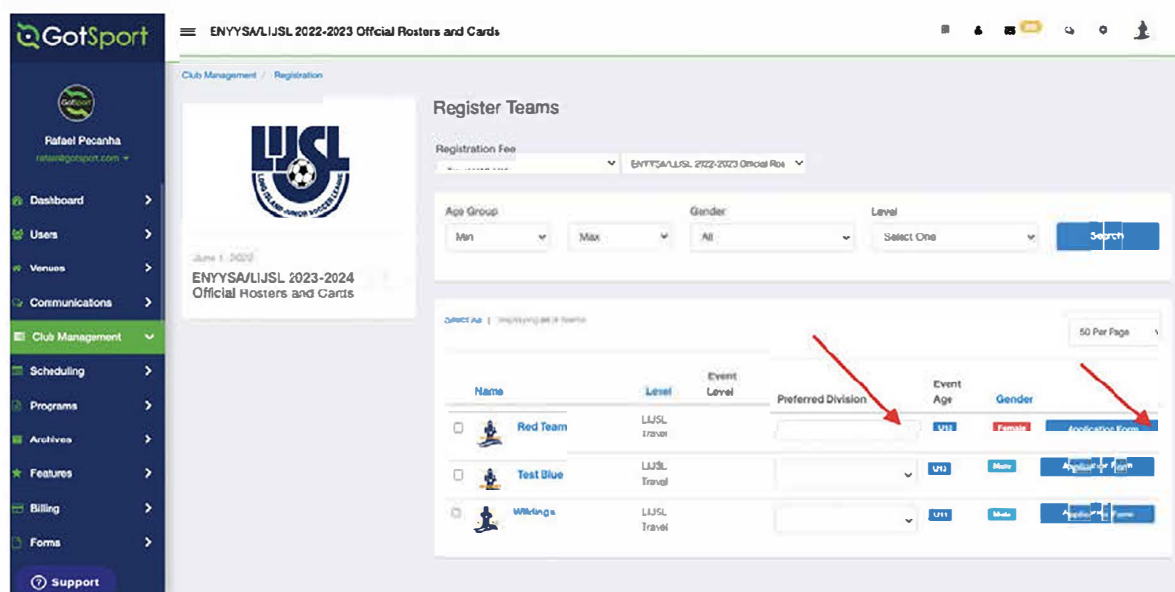
# Locate the ENYYSA/LIJS� 22/23 official rosters & cards event



## TASK 4

# Register for the roster and player cards event

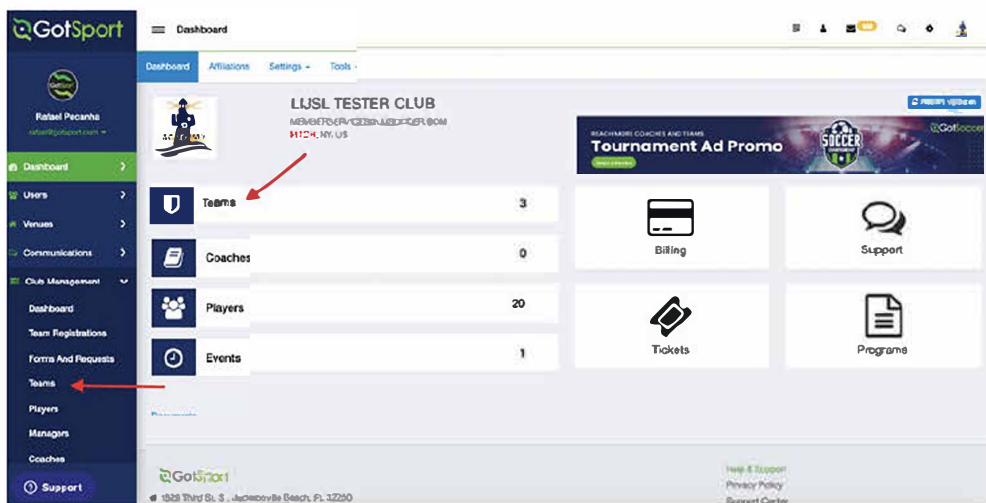
**Step 1:** Click The Register Button From the Previous Image and Make Sure You Are Selecting the Preferred Division. You Need To Register One Team At A Time then return to this screen and register the next team.



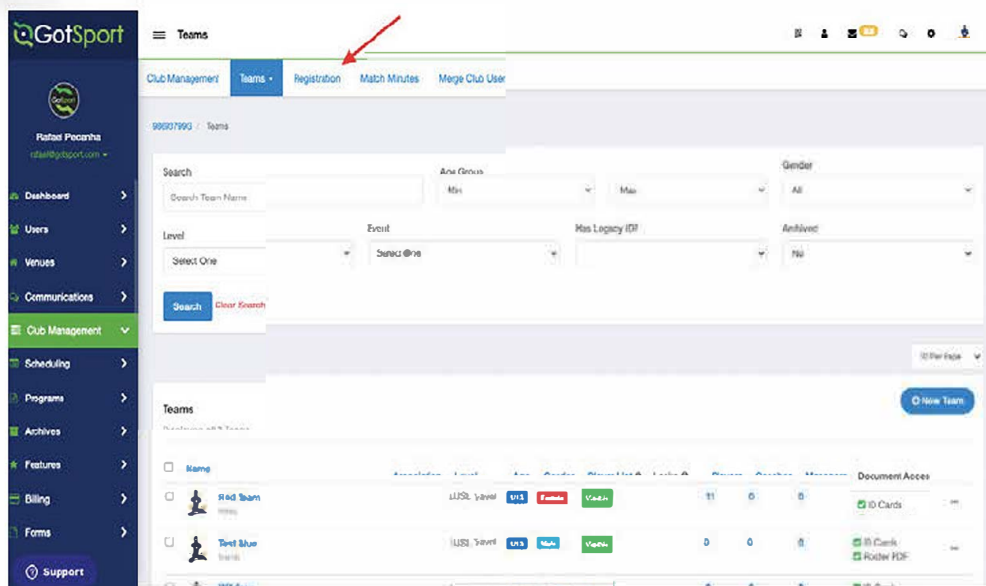
## TASK 5

# Register For The Spring Event

**Step 1:** After Registering For The Roster and Player Cards Event, You Would Need to Register For The Spring Event. By Following The Same Steps To Make It To The Teams Page And Click The Registration Tab.



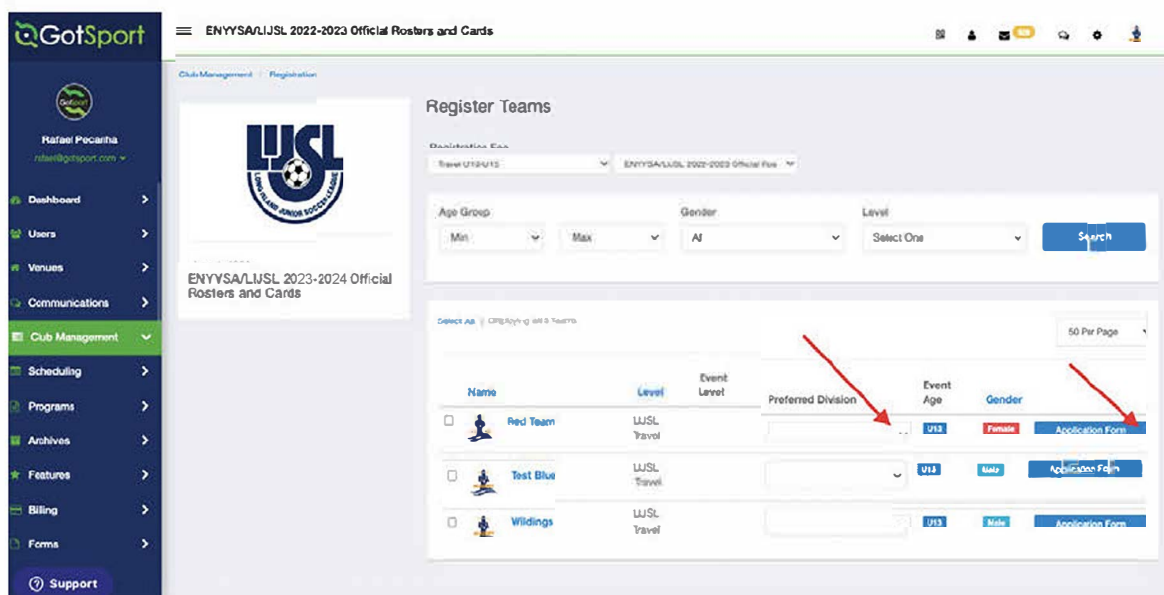
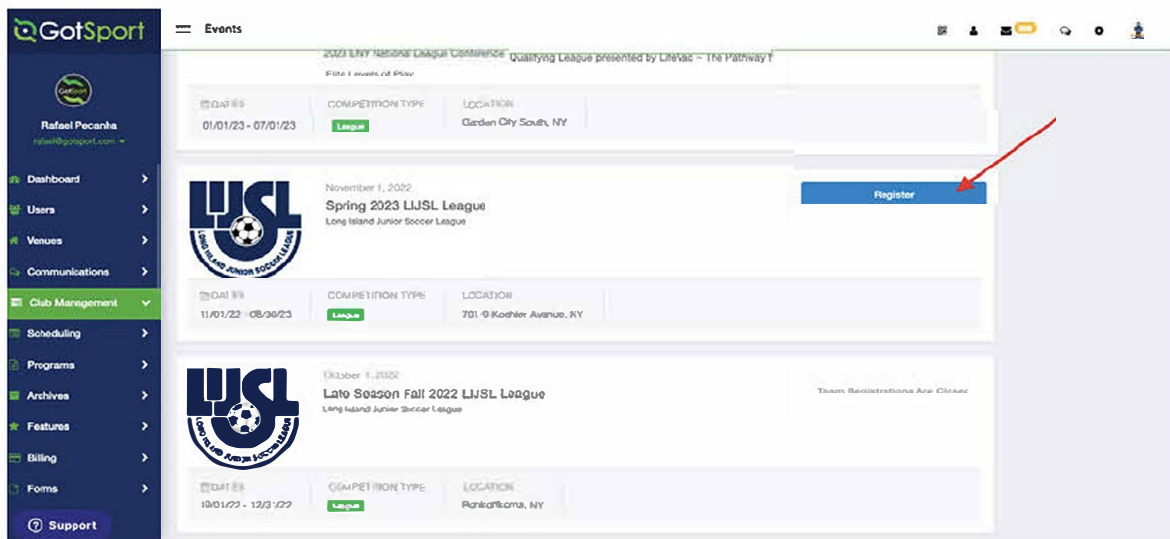
## TASK 6



## TASK 7

# Scroll Down To Find The Spring Event

After Finding The Spring Event, You Need To Click Register. From There, Select The Team, the Preferred Division And The Correct Team Level. You Need To Register One Team At A Time.



\*Please, next page in case you see the yellow message "Level not allowed."



## FAQ\*

In Case You See A Message Stating That The Level Is Not Allowed, You Can Click On The Team Name and Change it Before Clicking Save At The Bottom.

GotSport ENYYSA/LIJSL 2023-2024 Official Rosters and Cards

Club Management / Registration

### Register Teams

Registration Fee: Premier U13-U19 ENYYSA/LIJSL 2023-2024 Official Fee

Age Group: Min Max Gender: All Level: Select One Search

Select All | Displaying all 3 Teams 50 Per Page

Name	Level	Event Level	Preferred Division	Event Age	Gender
Red Team	U13	LIJSL Travel		U13	Female
Teal Blue	U13	LIJSL Travel		U13	Male
Wildings	U13	LIJSL Travel		U13	Male

### Red Team

Team Team Members Rosters Team Registrations

Red Team U13 Female LIJSL Travel  
Birthday Range: 01/01/10 - 12/31/10

Name: Eastern New York Youth Soccer Association:  
 LUSL Premier  
 LUSL Recreational  
 LUSL Tournament  
 LUSL Travel  
 Rec Plus (Club vs Club)  
 Recreational - In-House  
 TOPSoccer  
 Travel  
 LUSL TESTER CLUB  
 Intramural

Short Name: halley GotSoccer Team ID: Opta ID:

Gender: Girls Age Group: U13 (01/01/10) Switch to School Year

Country: USA Team Association:

Postal Code: Logo: Choose File No file chosen

Uniform Colors: Uniform Description: Away Uniform Colors: Away Uniform Description:

Support Roster Editing | Logout